



MODEL 840

Auto-Reversing Grinder Pump



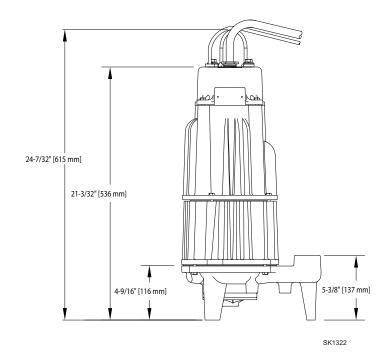
GRIND AND PUMP

tough materials, including disposable wipes, found in today's wastewater applications.



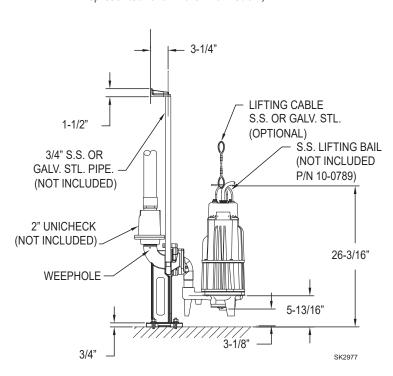
Features:

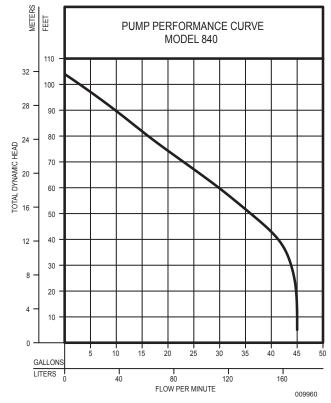
- Hardened 440C stainless steel cutter and disc
- Cutter reverses, automatically alternates direction to extend blade life and free hang-ups (automatic or manual)
- Moisture detection probes
- 1 Phase integral thermal overload
- 3 Phase thermal sensor and leads
- Oil-filled, hermetically sealed motor with Class F insulation
- 1-1/4" NPT vertical discharge
- · Vortex impeller: Ductile iron
- · Buna-N O-rings
- Dual mechanical shaft seals with leak detection carbon/ceramic
- Preassembled systems available
- Explosion proof models available



100% Factory Tested prior to shipment.

(Certified testing available. Consult factory representative for more information.)













FM3184 0624 Supersedes 0224

▲ CAUTION

All installation of controls, protection devices and wiring should be done by a qualified licensed electrician. All electrical and safety codes should be followed including the most recent National Electrical Code (NEC) and the Occupational Safety and Health Act (OSHA).